CCGH-904





FEATURES

- 300 lbs. [136 kg] weight capacity
- Effortless opening and closing of the door with the Catch 'N' Close Closing System (for doors wider than 24 in [610 mm])
- Nylon wheels and precision ball bearings provide smooth and quiet door operation
- Cycle tested for up to 150,000 cycles without fail
- ADA Compliant (Barrier-free) design
- Available in clear or black anodized, mill finish or powder coated

COMPLETE 1 DOOR KIT BREAKDOWN

1 - CC-904 Top Mount Track

x length based on kit size (e.g. 72 in [1829 mm] kit for 36 in [914 mm] wide door)



2 - Catch 'N' Close Glass Hangers complete with screws and adjustment tools CCGH-012 for 1/2 in [12 mm] thick glass CCGH-038 for 3/8 in [10 mm] thick glass



- 2 CC-101HD Catch 'N' Close In-Track Stops complete with set screws for friction fit
- - 2 Catch 'N' Close Closing Devices complete with screws CC-2 for doors up to 200 lbs. [90 kg] CC-3 for doors up to 300 lbs. [136 kg]
 - 1 Stationary Glass Guide complete with screws CGGS-012 for 1/2 in [12 mm] thick glass CGGS-038 for 3/8 in [10 mm] thick glass

OPTIONAL

Door Locks & Pulls



Add-On Products



CC-940 Fascia x length based on required size



CC-941 End Cap Pair Complete with screws For use with CC-904 track only, no fascia



CC-942 End Cap Pair Complete with screws For use with CC-904 track, 1 fascia only



CC-943 End Cap Pair Complete with screws For use with CC-904 track, 2 fascias only

Customer Name

Job No./Name

Date

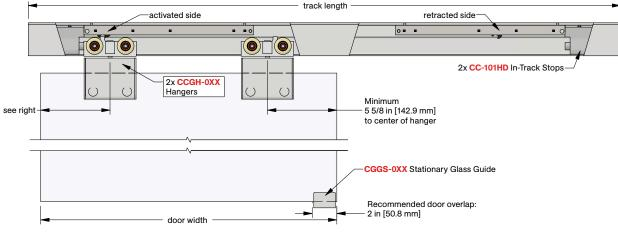
Provided By

Notes

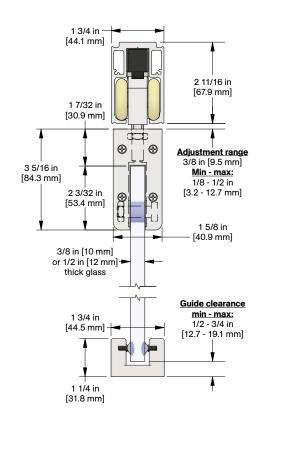
CCGH-904



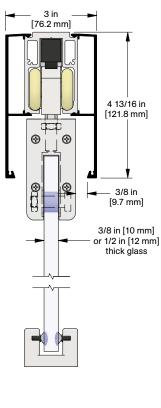
COMPLETE ELEVATION VIEW



PRODUCT DIMENSIONS



Optional CC-940 Snap-on Fascia, illustrated as solid black profile



Installation Instructions



Customer Name

Job No./Name

Date

Provided By

Notes

KN Crowder of the served. 1220 Burloak Drive, Burlington, Ontario, Canada, L7L 6B3 T. 1–866–999–1562 customerservice@kncrowder.com kncrowder.com © 2020-2024 K.N. Crowder Mfg. Inc. All Rights Reserved.