CFT-201-CC-SS





FEATURES

- 300 lbs. [136 kg] weight capacity
- Effortless opening and closing of the door with the Catch 'N' Close Closing System (for doors wider than 30 in [762 mm])
- Delrin wheels and precision ball bearings provide smooth and quiet door operation
- Cycle tested for up to 150,000 cycles without fail
- ADA Compliant (Barrier-free) design
- Also available in black (CFT-201-CC-BP)

COMPLETE 1 DOOR KIT BREAKDOWN



x length based on kit size (e.g. 72 in [1829 mm] kit for 36 in [914 mm] wide door)

1 - CFT-200-SS Flat Track



CFT-222-WB-SS Wall Mount Brackets quantity dependent on track length

complete with 5/16-18 flat head socket lag screws and expansion shields



2 - CFT-201-SS Top Mount Hangers

complete with anti-lift and custom mounting screws



2 - CFT-210-SS Shock Absorbing Stops clamp around flat track



1 - CFT-200-CC-SS Catch 'N' Close 1 Door Hardware

complete with mounting bar, closing devices, anti-lift triggers and shorter wall mount brackets CC-75 for doors up to 75 lbs. [34 kg]

- CC-1 for doors up to 150 lbs. [68 kg]
- CC-2 for doors up to 200 lbs. [90 kg] CC-3 for doors up to 300 lbs. [136 kg]



1 - C-914 Aluminum Guide Channel

x length based on kit size (e.g. 36 in [914 mm] guide channel for 72 in [1829 mm] kit) 1 - C-913 Floor Guide complete with screws

OPTIONAL

Door Locks & Pulls



Notes:

Door thickness

Baseboard/trim thickness, if applicable

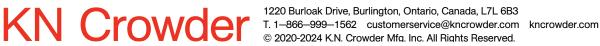
Customer Name

Job No./Name

Date

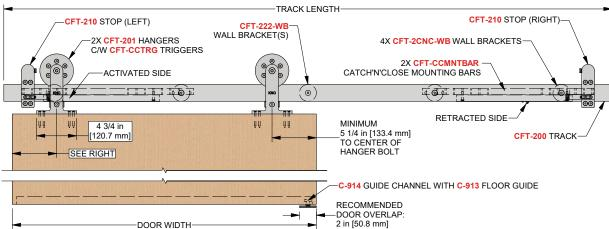
Provided By

Notes

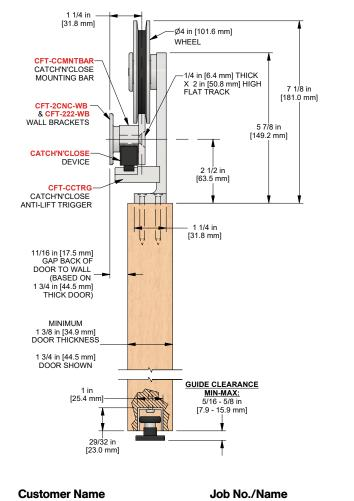


CFT-201-CC-SS

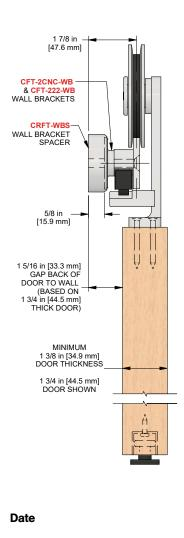




PRODUCT DIMENSIONS



KN Crowder



Installation Instructions



Provided By

Notes

1220 Burloak Drive, Burlington, Ontario, Canada, L7L 6B3 T. 1–866–999–1562 customerservice@kncrowder.com © 2020-2024 K.N. Crowder Mfg. Inc. All Rights Reserved.

