



## **FEATURES**

- 75 lbs. [34 kg] weight capacity
- Nylon wheels and precision ball bearings provide smooth and quiet door operation
- Cycle tested for up to 150,000 cycles without fail
- ADA Compliant (Barrier-free) design
- Available in mill finish or powder-coated

### **COMPLETE 1 DOOR KIT BREAKDOWN**



1 - C-350 Top Mount Track

x length based on kit size (e.g. 72 in [1829 mm] kit for 36 in [914 mm] wide door)



2 - C-350 Top Mount Hangers

complete with screws



1 - C-1203 Guides

includes two C-1202 offset guides, complete with screws

$\frown$	Р٦	ГΙ	$\frown$	ΝI	Λ	ı
J		יו ו	U	IV	$\boldsymbol{\vdash}$	L

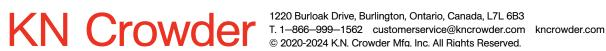
**Door Locks & Pulls** 





Job No./Name **Provided By Customer Name Date** 

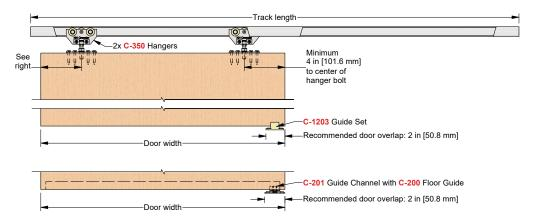
**Notes** 



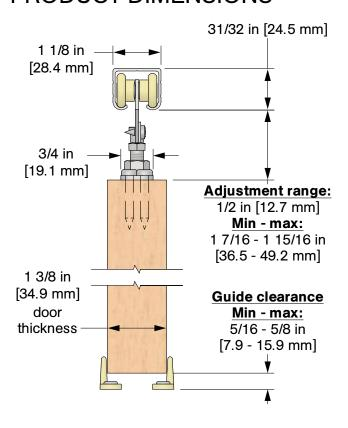
# C-350

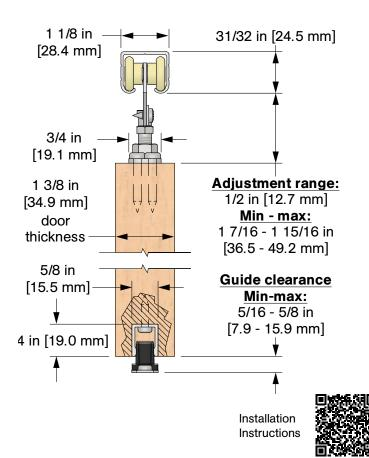


# **COMPLETE ELEVATION VIEW**



## PRODUCT DIMENSIONS





Customer Name Job No./Name Date Provided By

Notes

