# C-600-GT





## **FEATURES**

- 75 lbs. [34 kg] weight capacity
- Nylon wheels provide smooth and quiet door operation
- Cycle tested for up to 150,000 cycles without fail
- Anodized or powder-coated finishes also available
- For 1 3/8 in [34.9 mm] thick doors

## **COMPLETE 2 DOOR KIT BREAKDOWN**



### 1 - C-600 Double Track

x length based on kit size (e.g. 72 in [1829 mm] kit for 36 in [914 mm] wide door)



### 4 - C-350 Top Mount Hangers

complete with screws



#### 1 - C-238 Double Groove Guide Threshold

x length based on kit size (e.g. 36 in [914 mm] guide channel for 72 in [1829 mm] kit)



#### 4 - C-200 Guides

complete with screws

## **OPTIONAL**

### **Door Locks & Pulls**





#### **Add-On Products**



## C-519 Fascia x 1

x track length

## C-519 Fascia x 2

x track length

Job No./Name **Customer Name Date Provided By** 

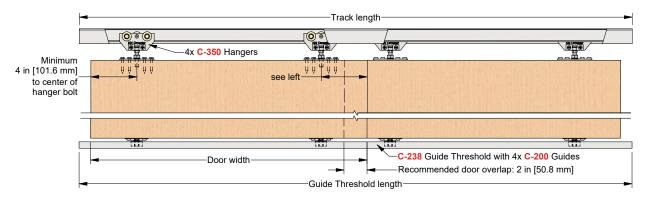
**Notes** 



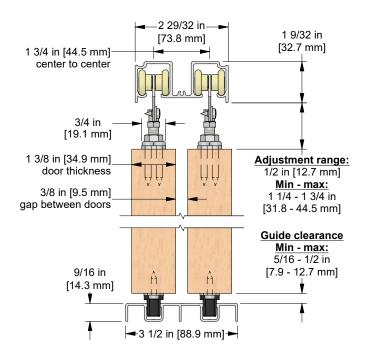
# C-600-GT



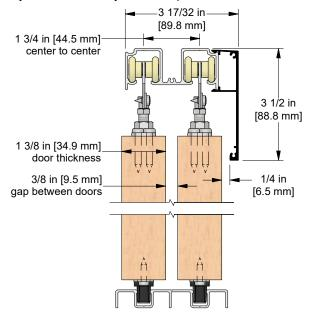
# **COMPLETE ELEVATION VIEW**



## PRODUCT DIMENSIONS



### Optional C-519 Snap-on Fascia, illustrated as solid black profile



Installation Instructions



Customer Name	Job No./Name	Date	Provided By

**Notes** 

